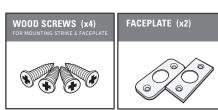
TRADITIONALE COLLECTION :: PASSAGE 600 series











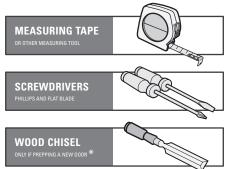


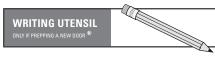






REQUIRED TOOLS







GLOSSARY OF TERMS HNICAL LANGUAGE USED IN THIS DOCUMENT







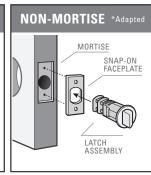




IDENTIFY YOUR LATCH TYPE THIS WILL DETERMINE HOW YOU INSTALL THE LATCH ASSEMBLY

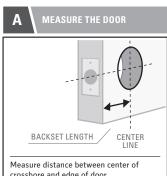


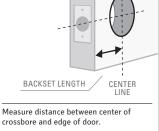


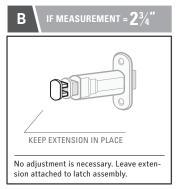


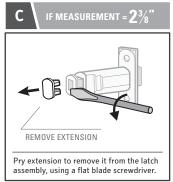
DETERMINE YOUR BACKSET

IE LENGTH OF YOUR LATCH ASSEMBLY WILL BE DETERMINED BY YOUR BACKSET MEASUREMENT.

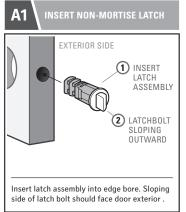






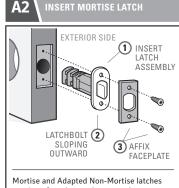


INSTALL YOUR PASSAGE HARDWARE

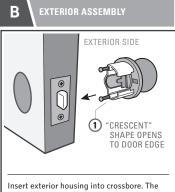




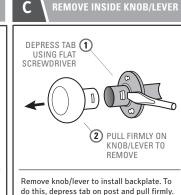


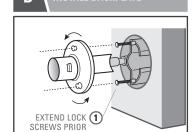


require a faceplate and two wood screws.



crescent bracket opens toward door edge.



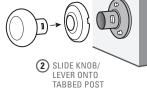


Align slots on escutcheon with screw holes. Align backplate & screw into ext. housing.

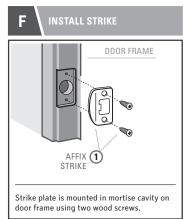
TO INSTALL

(if necessary)





Snap rose trim onto backplate. Align slot on knob/lever with tab on post and slide on.



"Thanks For Choosing Us. We Hope You Enjoy Your New Weslock Door Handle."

WESLOCK WARRANTY INFORMATION

WESLOCK warrants to the purchaser that the products shall be free from defects in material workmanship for the LIFETIME of the product. Provided the product was purchased from an authorized WESLOCK dealer, Weslock's sole obligation under this warranty shall be to repair or replace product which WESLOCK determines to be defective. After such product is returned to WESLOCK by the purchaser with proof of purchase and with shipping charges prepaid, will this warranty be honored. Homeowner - if the product was installed as original equipment on a new home, you must provide the name of the builder, the date the home was built and your move-in date. If a mechanical defect has occurred, it is your right by this warranty to contact Customer Service in Tulsa, Oklahoma at (800) 575-2658 to arrange the return of the lock. This warranty DOES NOT cover products which malfunction due to improper installation or misuse. Please register your product at Weslock.com.

WARRANTY TERMS	FINISH	MECHANICAL
----------------	--------	------------

Traditionale Collection Limited Lifetime Limited Lifetime

ADDITIONAL CUSTOMER RESOURCES

Online

WEBSITE

For our full product catalog, and video instructions, go to;

www.weslock.com

TWITTER

To learn about promotions, and other news, follow us at;

twitter.com/Weslock1

YOUTUBE Browse our video library,

DoorHardware

FACEBOOK

or leave us comments at;

See what we're up to, or

facebook.com/Weslock

ask us a question at;

youtube.com/Weslock

FAX NUMBER

PHONE NUMBER

1-800-575-2658

Direct

1-918-294-3869

EMAIL

warranty @weslock.com